

Ministry of Health and Sports (Myanmar) Department of Public Health Central Epidemiology Unit

(20 August 2020)

Situation Report - 135

Coronavirus Disease 2019 (COVID-19)

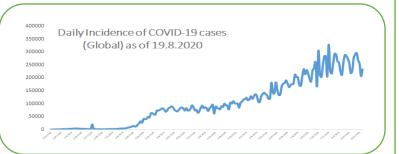
Data as reported by States and Regions by 11:30 PM MST 19 August 2020

Global Situation (WHO situation report - 212) data as of 14:30 MST 19 August 2020

Confirmed cases 21,989,366

Deaths 775,893

Case Fatality Rate
3.5 %



Myanmar Situation

Total Tested

141,044

Confirmed Cases 396

Negative

140,648

Recovered 333

84.1% of Confirmed cases

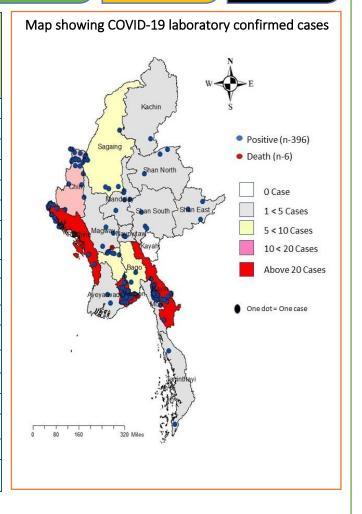
Active 57

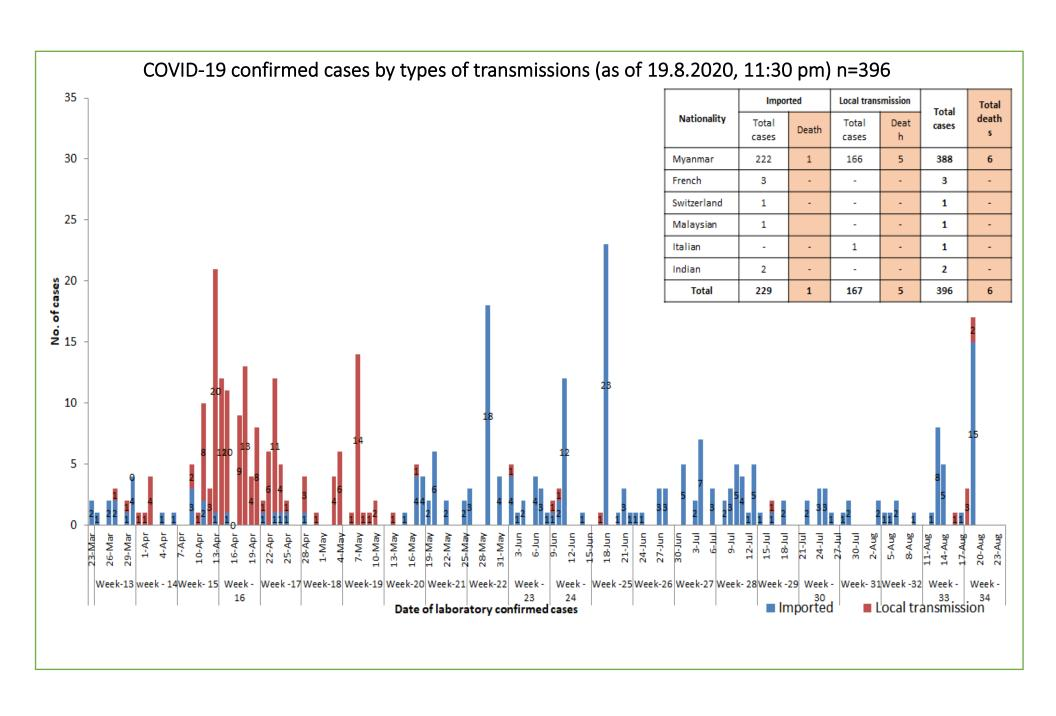
14.4% of Confirmed cases

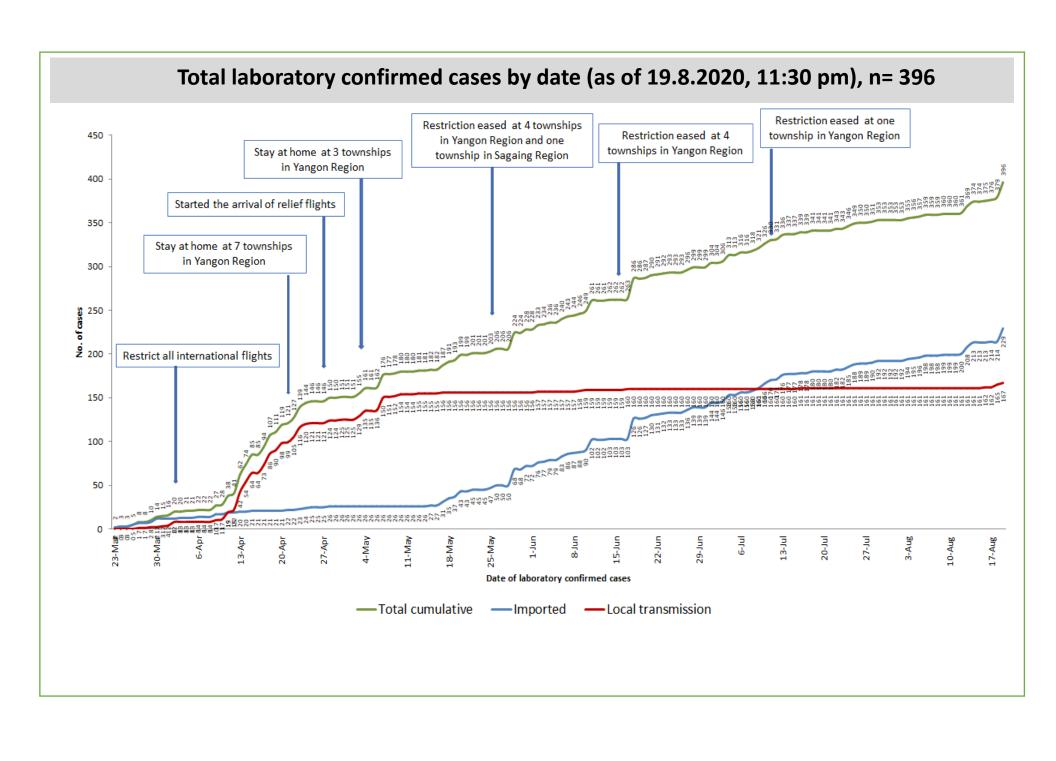
Death 6

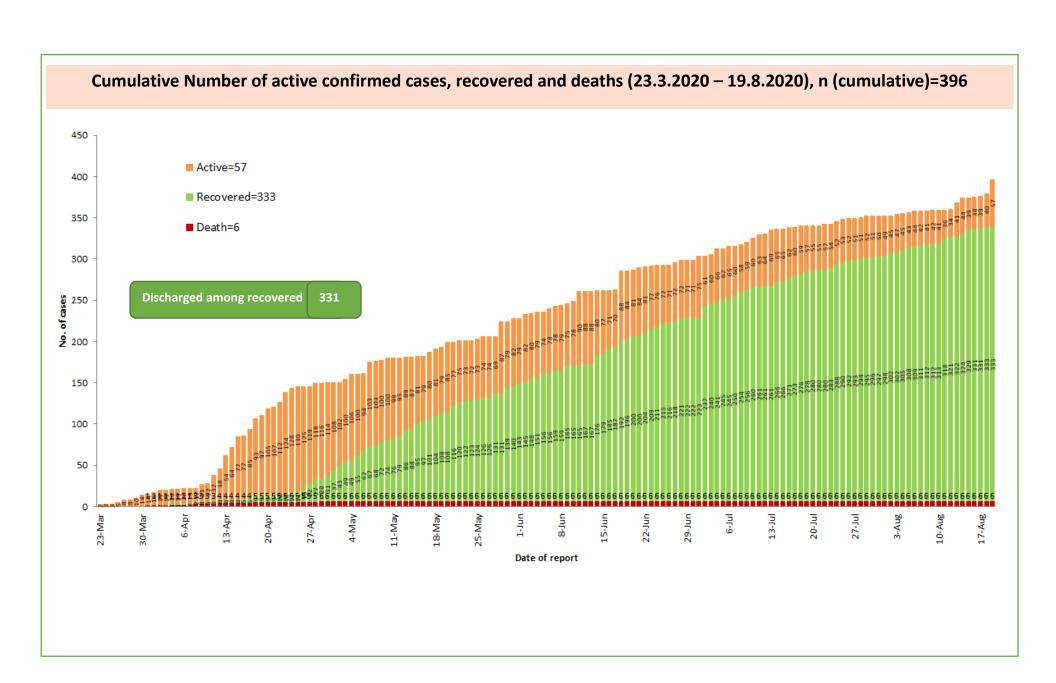
1.5% of Confirmed cases

No	State/Region	COVID –19 Confirmed case	Confirmed Recovered		
1	Yangon	283(15 New) 231		5	
2	Kayin	29	29	-	
3	Rakhine	22(2 New)	16	-	
4	Chin	17	3	-	
5	Sagaing	9	9	-	
6	Bago	9	8	1	
7	Shan (South)	4	4	-	
8	Mandalay	4	4	-	
9	Shan (East)	3	3	-	
10	Shan (North)	3	3	-	
11	Magway	3	3	-	
12	Naypyitaw	2	2	-	
13	Ayeyarwaddy	2	2	-	
14	Kachin	2	2	-	
15	Mon	2	2	-	
16	Thanintharyi	2	2	-	
17	Kayah	-	-	-	
Total		396(17 New)	333	6	

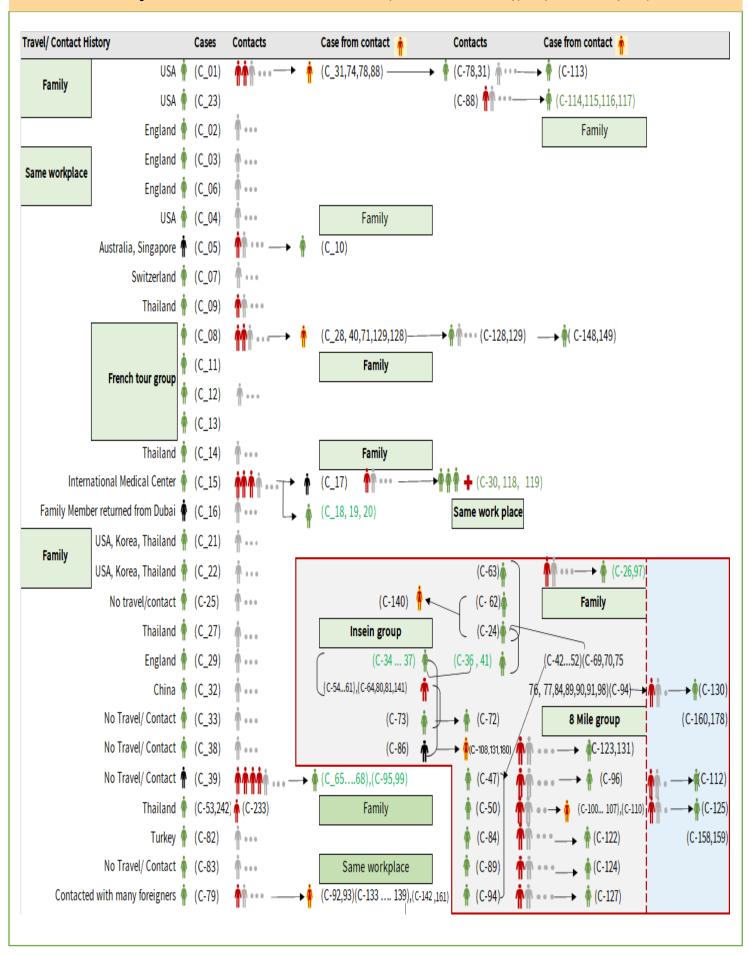









Summary of COVID-19 confirmed cases (as of 19.8.2020), n (contacts)= 5,939



Summary of COVID-19 confirmed cases (as of 19.8.2020), n (contacts)= 5,939



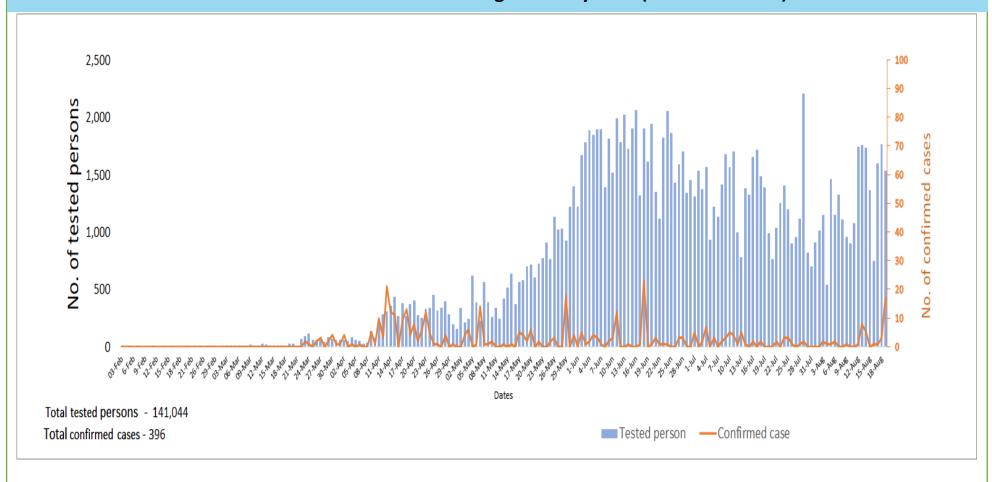
Summary of current situation						
Туре	New (18.8.2020-19.8.2020)	Total (on 19.8.2020)				
Suspected and Person Under Investigation (PUI)	26	139				
Hospital Quarantine	0	32				
Facility Quarantine	687	19,813				

Person under Investigation (PUI) by State/Region hospitals (31.1.2020 – 19.8.2020) n= 7,143

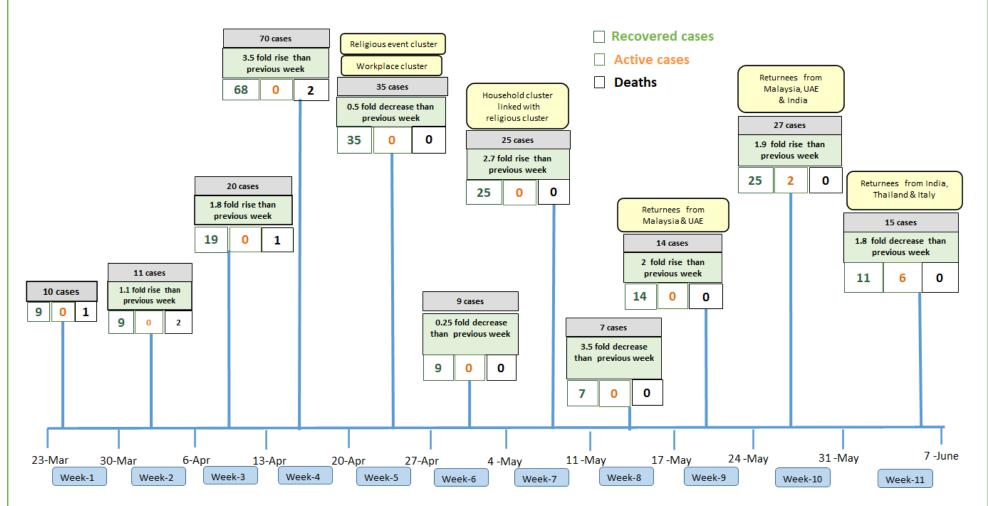
No. of Facility Quarantine sites and Quarantined people on 19.8.2020

No.	State/Region	PUI	No.	State/Region	No. of facilities	Total no. of quarantine
1	Yangon	3559	1	Yangon	67	4551
2	Mandalay	1487	2	Mon	254	2656
3	Kayin	343	3	Kayin	387	2599
4	Mon	289	4	Bago	189	2316
5	Shan (N)	256	5	Tanintharyi	189	1682
6	Magway	228	6	Magway	407	1216
7	Bago	181	7	Mandalay	69	980
8	Shan (E)	130	8	Sagaing	168	919
9	Shan (S)	106	9	Rakhine	227	734
10	Ayeyarwaddy	104	10	Shan South	80	607
11	Sagaing	90	11	Ayeyarwaddy	73	509
12	Kayah	81	12	Kachin	90	465
13	Thanintharyi	80	13	Naypyitaw	3	303
14	Rakhine	71	14	Shan North	266	87
15	Naypyitaw	65	15	Kayah	18	86
16	Kachin	43	16	Chin	19	56
17	Chin	30	17	Shan East	7	47
Total		7,143	Total		2,513	19,813



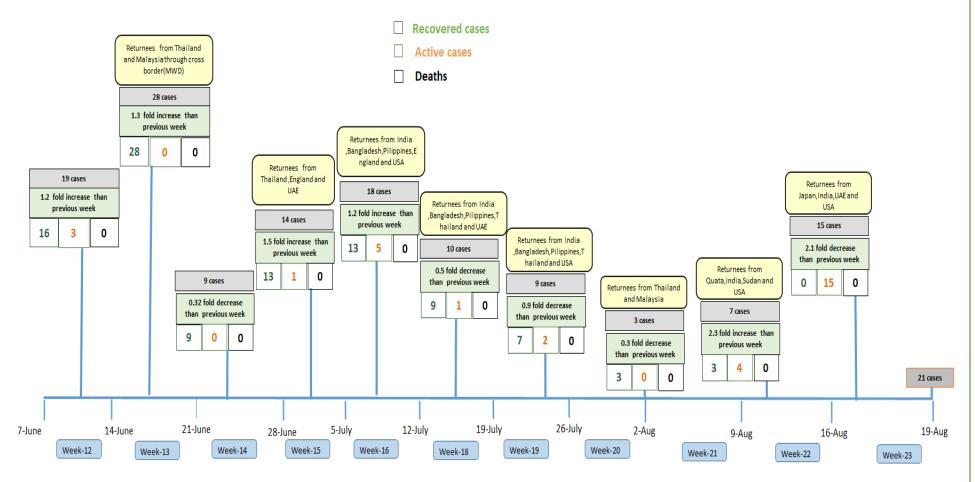


Summary of new confirmed cases detection after first two cases (as of 19.8.2020)



- Confirmed cases were detected as a peak in the 4th week after first confirmed cases due to the religious event cluster.
- Confirmed cases were decreased but still raised than the first 3 weeks due to the religious event cluster and workplace cluster.
- There were an increased in numbers of cases in the 7th week after the first two cases due to the household cluster linked with a religious cluster.
- Confirmed cases were detected by a nearly two-fold rise in the 9th and 10th weeks after the first two cases because of returnees coming back by relief flights.

Summary of new confirmed cases detection after first two cases (as of 19.8.2020)



- Confirmed cases were detected as a peak in the 4th week after first confirmed cases due to the religious event cluster.
- Confirmed cases were decreased but still raised than the first 3 weeks due to the religious event cluster and workplace cluster.
- There were an increased in numbers of cases in the 7th week after the first two cases due to the household cluster linked with a religious cluster.
- Confirmed cases were detected by a nearly two-fold rise in the 9th and 10th weeks after the first two cases because of returnees coming back by relief flights.

Timeline of Preparedness and Response to COVID-19 in Myanmar (as of 19.8.2020)

