

Summary of current situation							
Туре	New (16.9.2020-17.9.2020)	Total (on 17.9.2020)					
Suspected and Person Under Investigation (PUI)	305	1093					
Hospital Quarantine	57	337					
Facility Quarantine	2,684	42,022					

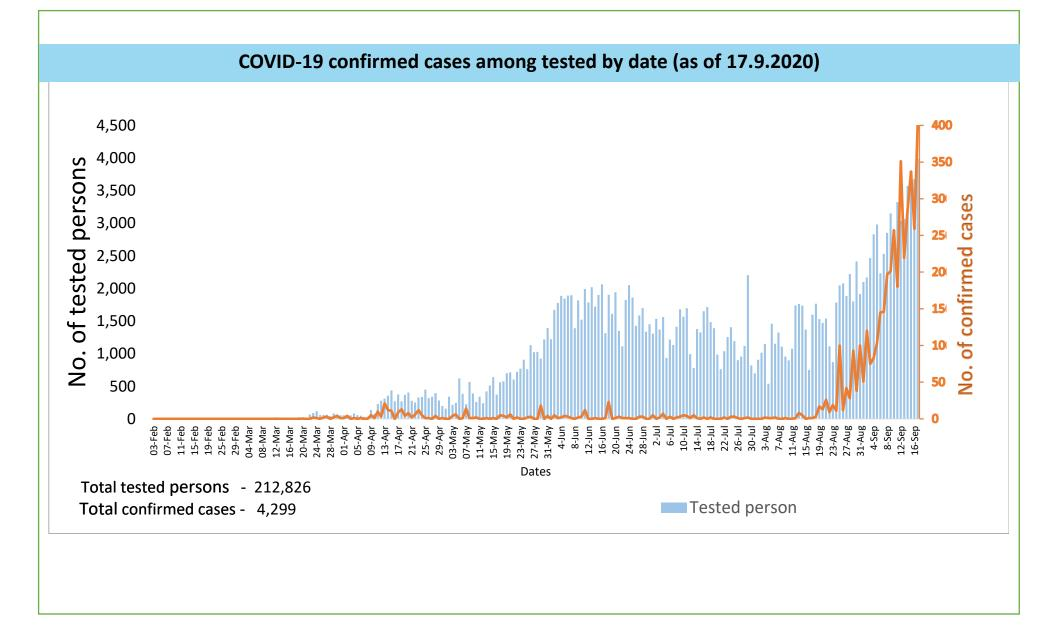
Person under Investigation (PUI) by State/Region hospitals (31.1.2020 – 17.9.2020) n= 10,687

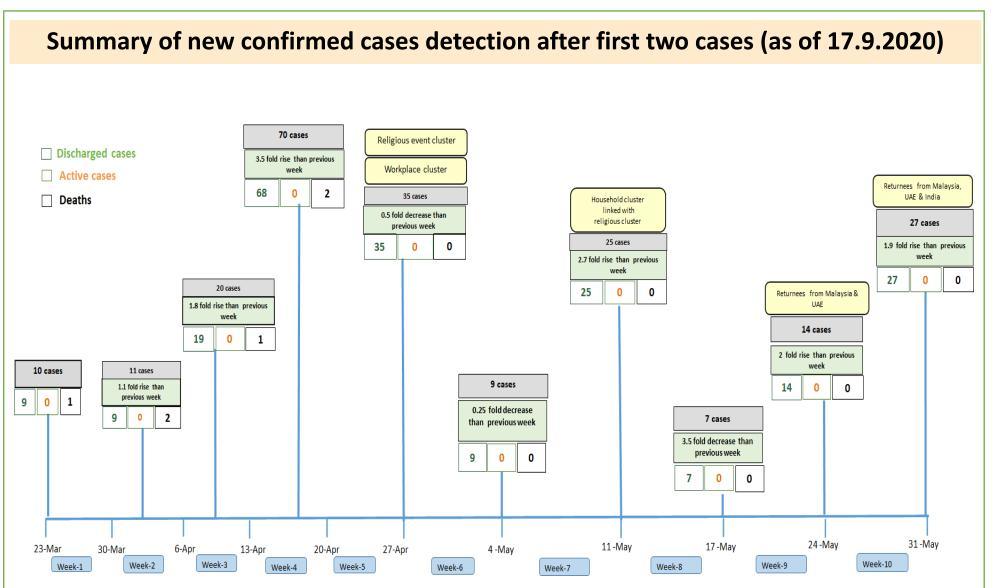
No. of Facility Quarantine sites and Quarantined people on 17.9.2020

No.	State/Region	PUI	No.	State/Region	No. of facilities	Total no. of quarantine
1	Yangon	5694	1	Ayeyarwaddy	1090	6863
2	Mandalay	1865	2	Yangon	92	6620
3	Mon	446	3	Bago	411	4263
4	Kayin	427	4	Sagaing	459	4207
5	Magway	331	5	Mandalay	457	3754
6	Shan (N)	289	6	Mon	200	3029
7	Вадо	234	7	Magway	337	2706
8	Rakhine	197	8	Kayin	380	2302
9	Ayeyarwaddy	176	9	Rakhine	376	1783
10	Shan (E)	134	10	Kachin	198	1635
11	Shan (S)	123	11	Tanintharyi	189	1623
12	Thanintharyi	106	12	Shan South	131	1223
13	Sagaing	105	13	Naypyitaw	12	1034
14	Kayah	85	14	Shan North	310	397
15	Naypyitaw	76	15	Chin	30	290
16	Kachin	55	16	Kayah	18	150
17	Chin	39	17	Shan East	16	143
	Total	10,687		Total	4,706	42,022

*Facility quarantine rule changed from 21 days to 14 days on 11-9-2020 while 7 days home quarantine rule remain unchanged.

- First two confirmed cases were detected on 23 March 2020.
- Local transmission are increased during April and May 2020 due to big religious cluster in Yangon.
- After religious cluster, imported cases were mainly detected due to returnees from other countries.
- In August, local transmission were dramatically raised in Rakhine State firstly and other big clusters were detected in –
 - Mandalay- Myingyan cluster
 - Yangon Thingangyun cluster.



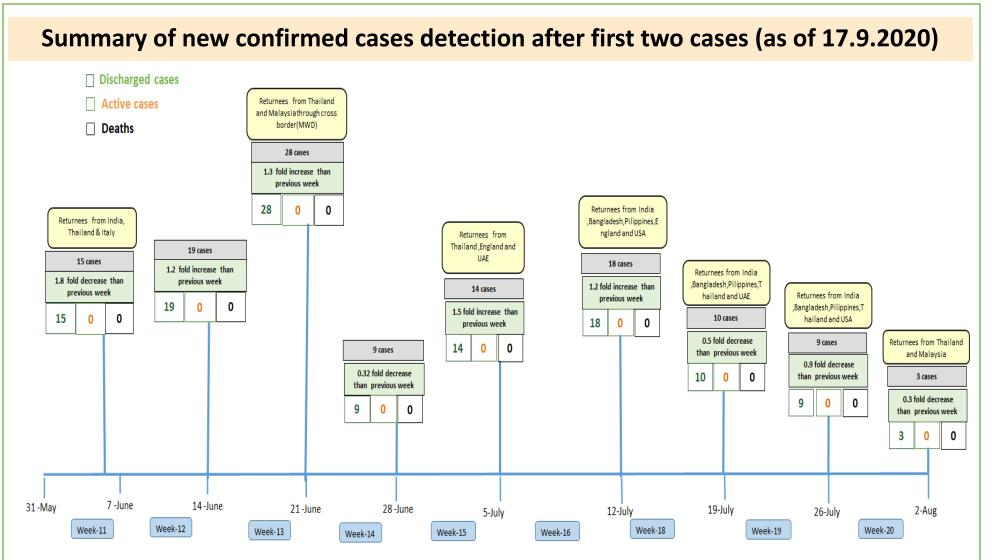


• Confirmed cases were detected as a peak in the 4th week after first confirmed cases due to the religious event cluster.

• Confirmed cases were decreased but still raised than the first 3 weeks due to the religious event cluster and workplace cluster.

• There were an increased in numbers of cases in the 7th week after the first two cases due to the household cluster linked with a religious cluster.

• Confirmed cases were detected by a nearly two-fold rise in the 9th and 10th weeks after the first two cases because of returnees coming back by relief flights.

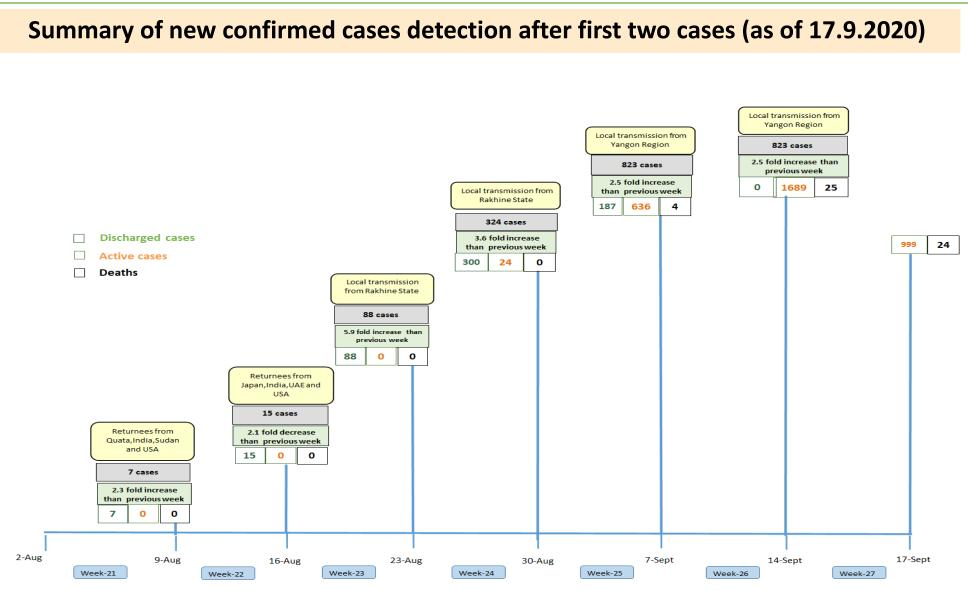


• Confirmed cases were detected as a peak in the 4th week after first confirmed cases due to the religious event cluster.

• Confirmed cases were decreased but still raised than the first 3 weeks due to the religious event cluster and workplace cluster.

• There were an increased in numbers of cases in the 7th week after the first two cases due to the household cluster linked with a religious cluster.

• Confirmed cases were detected by a nearly two-fold rise in the 9th and 10th weeks after the first two cases because of returnees coming back by relief flights.

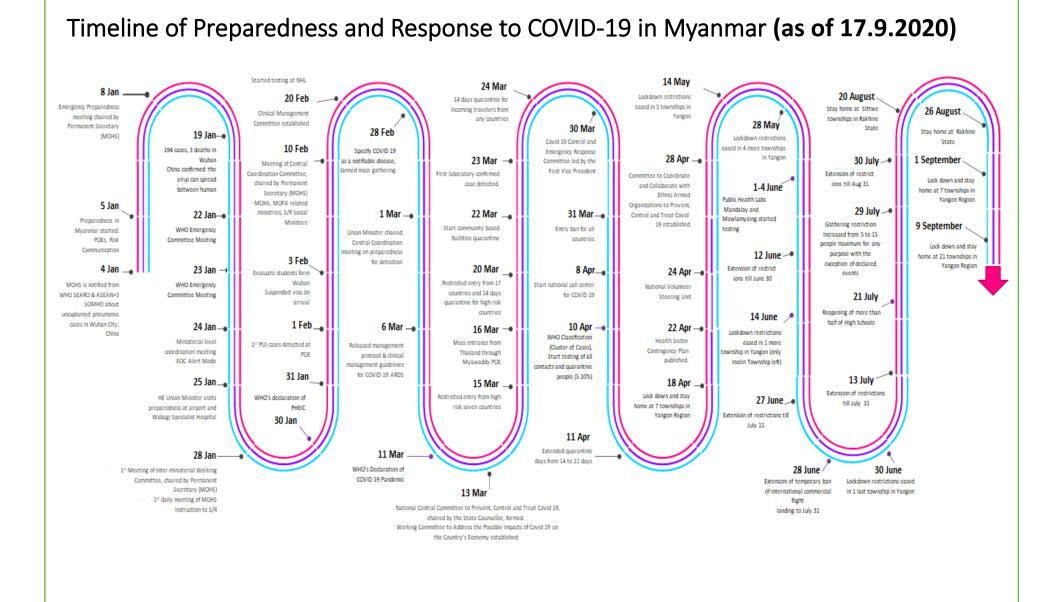


• Confirmed cases were detected as a peak in the 4th week after first confirmed cases due to the religious event cluster.

• Confirmed cases were decreased but still raised than the first 3 weeks due to the religious event cluster and workplace cluster.

• There were an increased in numbers of cases in the 7th week after the first two cases due to the household cluster linked with a religious cluster.

• Confirmed cases were detected by a nearly two-fold rise in the 9th and 10th weeks after the first two cases because of returnees coming back by relief flights.



Data source - CEU, DMS, NHL, PHL (MDY and MLM), DMR, DSGH, State and Region Health Departments

Hotline Number – 0673 420 268