

Ministry of Health and Sports (Myanmar) Department of Public Health Central Epidemiology Unit

(2 June 2020)

Situation Report - 56

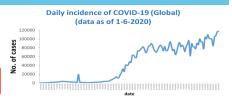
Coronavirus Disease 2019 (COVID-19)

Data as reported by States and Regions by 01:30 AM MST 2 June 2020

Global Situation (WHO situation report - 133) data as of 14:30 MST 1 June 2020 Confirmed cases 6,057,853

Deaths 371,166

Case Fatality Rate 6.2 %



Myanmar Situation

Total tested 28,251

cases 228

Negative **28,023**

Recovered
143
62.7 % of confirmed cases

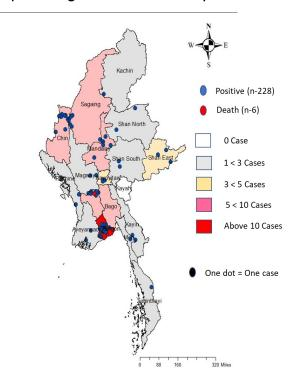
Active
79
34.6% of confirmed cases

Death

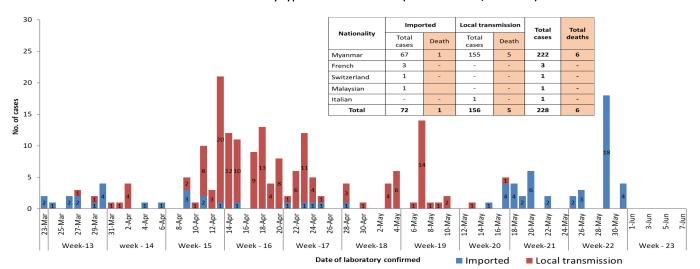
6
2.6% of confirmed cases

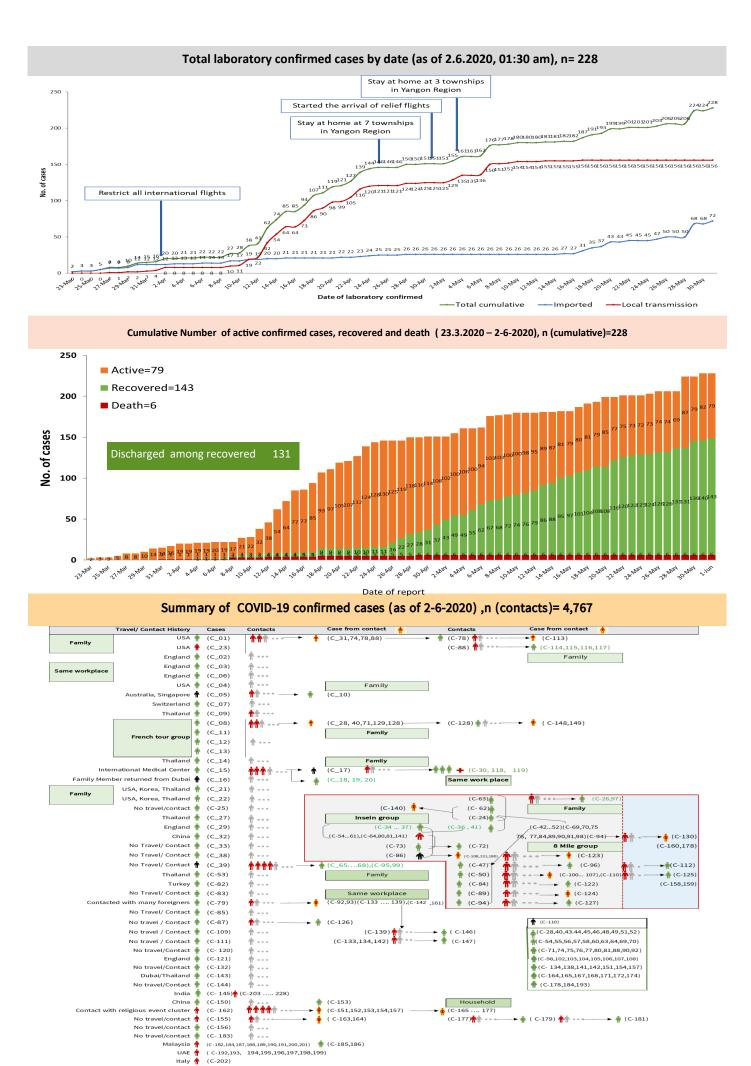
No.	State/Region	COVID -19 Confirmed case	Recovered	Deaths
1.	Yangon	182	110 (3 new)	5
2.	Chin	9	3	-
3.	Bago	7	6	1
4.	Sagaing	7	7	-
5.	Shan(East)	3	3	
6.	Mandalay	3	3	-
7.	Shan(South)	2	2	-
8.	Shan(North)	2	2	
9.	Naypyitaw	2	2	-
10.	Kayin	2	1 (1 new)	-
11.	Magway	2	1	-
12.	Rakhine	2	-	-
13.	Ayeyarwaddy	2		
14.	Mon	1	1	-
15.	Kachin	1	1	-
16.	Thanintharyi	1	1 (1 new)	-
17.	Kayah	-	-	-
Total		228	143 (5 new)	6

Map showing COVID-19 laboratory confirmed cases



COVID-19 confirmed cases by types of transmissions (as of 2-6-2020,01:30 am) n=228





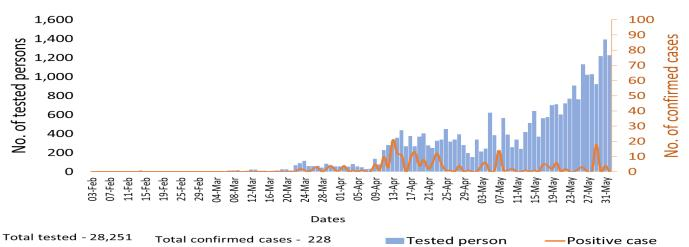
Summary of current situation							
Туре	New (31.5.2020-1.6.2020)	Total (on 1.6.2020)					
Suspected and Person Under Investigation (PUI)	29	272					
Hospital Quarantine	11	112					
Facility Quarantine	2,455	49,579					

Person under Investigation (PUI) by State/Region hospitals (31.1.2020 – 1.6.2020) n= 5,022

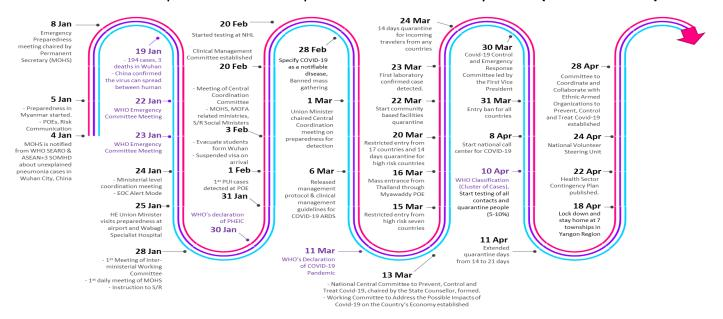
No. of Facility Quarantine sites and Quarantined people on 1.6.2020

No.	State/Region	PUI	No.	State/Region	No. of facilities	Total no. of
1.	Yangon	2,609				quarantine people
2.	Mandalay	902	1.	Magway	2,866	10,861
3.	Bago	187	2.	Sagaing	1,856	5,240
4.	Kayin	174	3.	Kachin	681	5288
5.	Shan (N)	171	4.	Bago	516	4640
6.	Tanintharyi	168	5.	Mandalay	676	4347
7.	Shan (S)	165	6.	Rakhine	720	3552
8.	Mon	102	7.	Ayeyarwaddy	813	2996
9	Rakhine	99	8.	Yangon	68	2500
10.	Shan (E)	86	9	Shan North	436	2183
11.	Ayeyarwaddy	74	10.	Kayin	269	1897
12.	Magway	72	11.	Mon	23	1418
13.	Sagaing	60	12.	Shan S	133	1344
14.	Kayah	54	13.	Naypyitaw	19	1208
15.	Chin	50	14. 15.	Tanintharyi Shan East	189 11	1135 478
16.	Naypyitaw	27	16.	Chin	45	295
17.	Kachin	22	17.	Kayah	18	197
	Total	5,022	Total		9,339	49,579

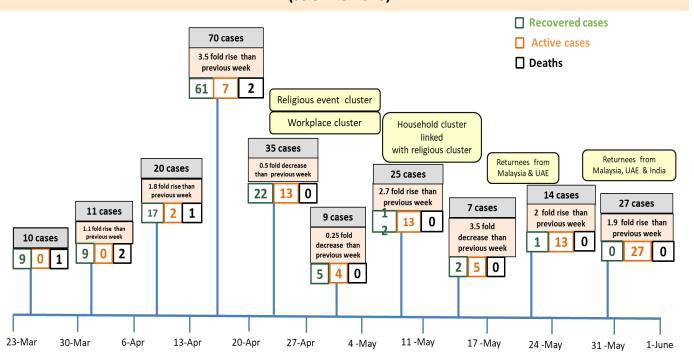
COVID-19 confirmed cases among tested by date (as of 1.6.2020)



Timeline of Preparedness and Response to COVID-19 in Myanmar (as of 2.6.2020)



Summary of new confirmed cases detection after first two cases (as of 2.5.2020)



- Confirmed cases were detected as peak in the 4th week after first confirmed cases due to religious event cluster.
- Confirmed cases were decreased but still raised than the first 3 weeks due to religious event cluster and workplace cluster.
- There were an increased in numbers of cases in the 7th week after the first two cases due to household cluster linked with religious cluster.
- Confirmed cases were detected by nearly two fold rise in the 9th and 10th weeks after first two cases because of returnees coming back by relief flights.