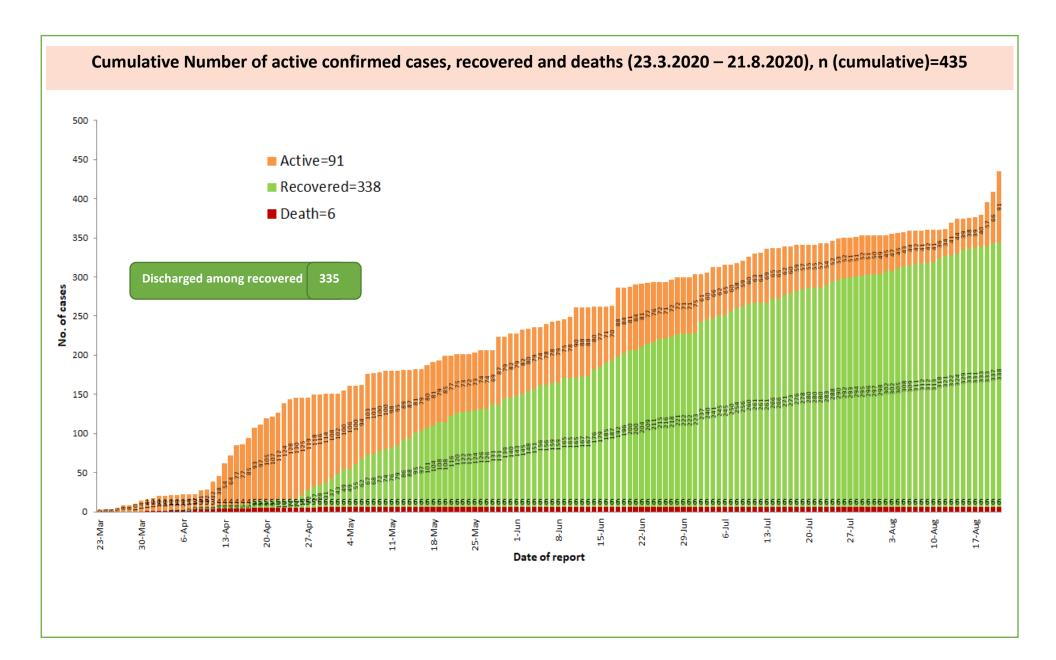
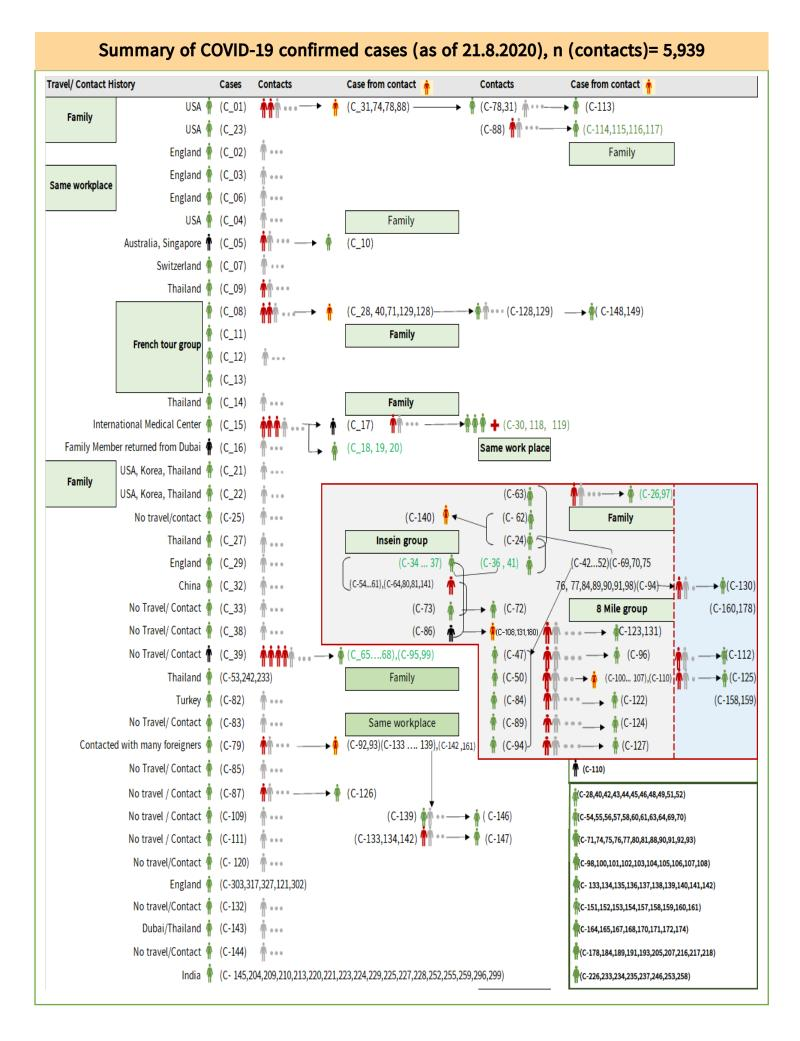



## Total laboratory confirmed cases by date (as of 22.8.2020, 2:00 am), n= 435 Restriction eased at one Restriction eased at 4 townships 450 Restriction eased at 4 township in Yangon Region in Yangon Region and one townships in Yangon Region Stay at home at 3 townships township in Sagaing Region in Yangon Region 400 Started the arrival of relief flights 350 Stay at home at 7 townships in Yangon Region 300 250 **No. of cases** 200 176 178 180 180 180 180 181 181 181 181 193 193 193 193 193 193 193 201 201 201 201 201 201 Restrict all international flights 139 144 146 150 151 151 151 151 151 150 100 50 B2227 0 6-Apr 4-May 11-May 1-Jun 8-Jun 22-Jun 29-Jun 13-Jul 20-Jul 27-Jul 13-Apr 20-Apr 27-Apr 18-May 25-May 15-Jun 6-Jul 3-Aug 10-Aug 17-Aug 23-Mai 30-Ma Date of laboratory confirmed cases —Total cumulative — Imported Local transmission



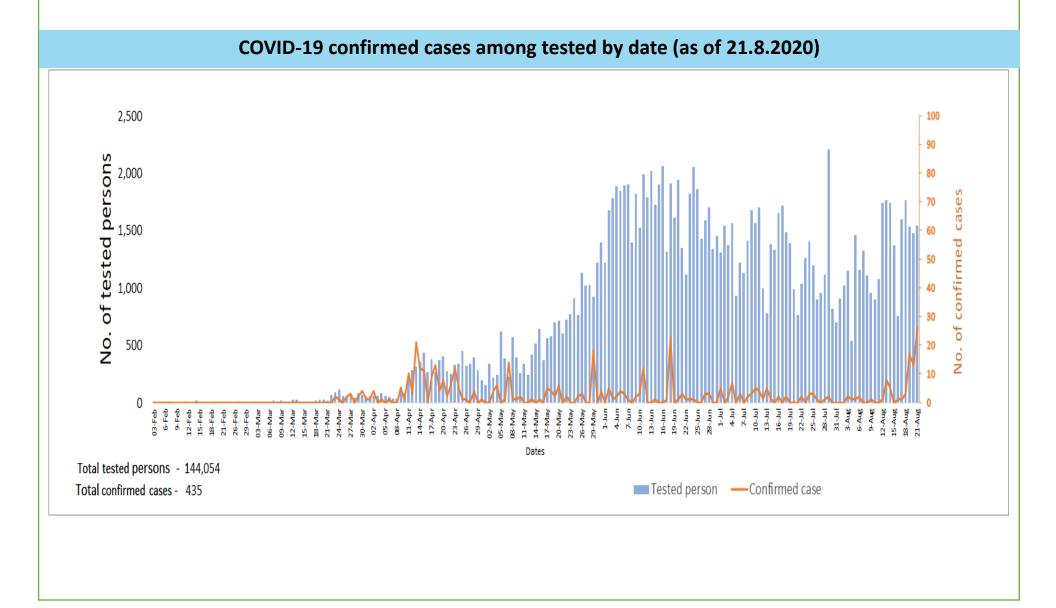


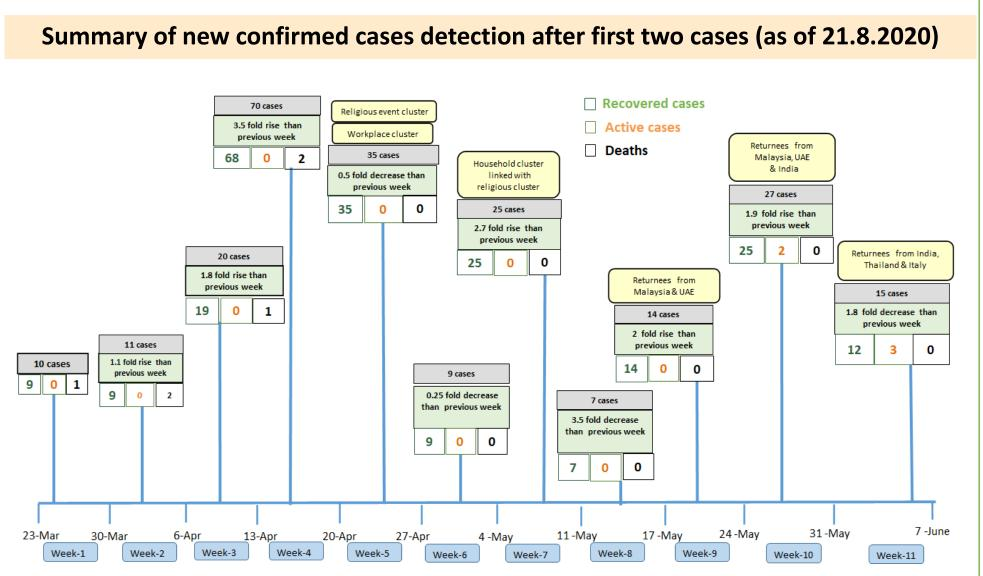


Summary of current situation						
Туре	<b>New</b> (20.8.2020-21.8.2020)	<b>Total</b> (on 21.8.2020)				
Suspected and Person Under Investigation (PUI)	45	151				
Hospital Quarantine	13	46				
Facility Quarantine	952	19,564				

Person under Investigation (PUI) by State/Region hospitals (31.1.2020 – 21.8.2020) n= 7,212 No. of Facility Quarantine sites and Quarantined people on 21.8.2020

No.	State/Region	PUI	No.	State/Region	No. of facilities	Total no. of quarantine
1	Yangon	3589	1	Yangon	68	4343
2	Mandalay	1496	2	Mon	269	2745
3	Kayin	354	3	Bago	186	2391
4	Mon	291	4	Kayin	423	2224
5	Shan (N)	258	5	Tanintharyi	189	1763
6	Magway	229	6	Magway	407	1216
7	Bago	181	7	Mandalay	69	1025
8	Shan (E)	130	8	Sagaing	168	917
9	Shan (S)	106	9	Rakhine	231	776
10	Ayeyarwaddy	104	10	Ayeyarwaddy	75	503
11	Sagaing	91	11	Kachin	91	479
12	Kayah	81	12	Shan South	80	468
13	Thanintharyi	81	13	Naypyitaw	3	303
14	Rakhine	83	14	Shan North	255	213
15	Naypyitaw	65	15	Kayah	18	92
16	Kachin	43	16	Chin	20	59
17	Chin	30	17	Shan East	7	47
	Total	7,212		Total	2,559	19,564



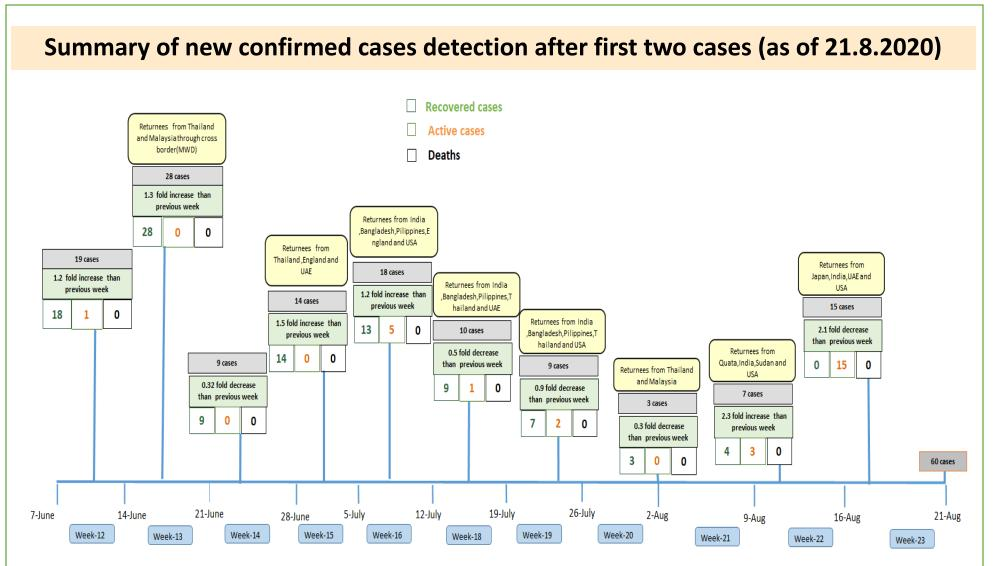


• Confirmed cases were detected as a peak in the 4th week after first confirmed cases due to the religious event cluster.

• Confirmed cases were decreased but still raised than the first 3 weeks due to the religious event cluster and workplace cluster.

• There were an increased in numbers of cases in the 7th week after the first two cases due to the household cluster linked with a religious cluster.

• Confirmed cases were detected by a nearly two-fold rise in the 9th and 10th weeks after the first two cases because of returnees coming back by relief flights.

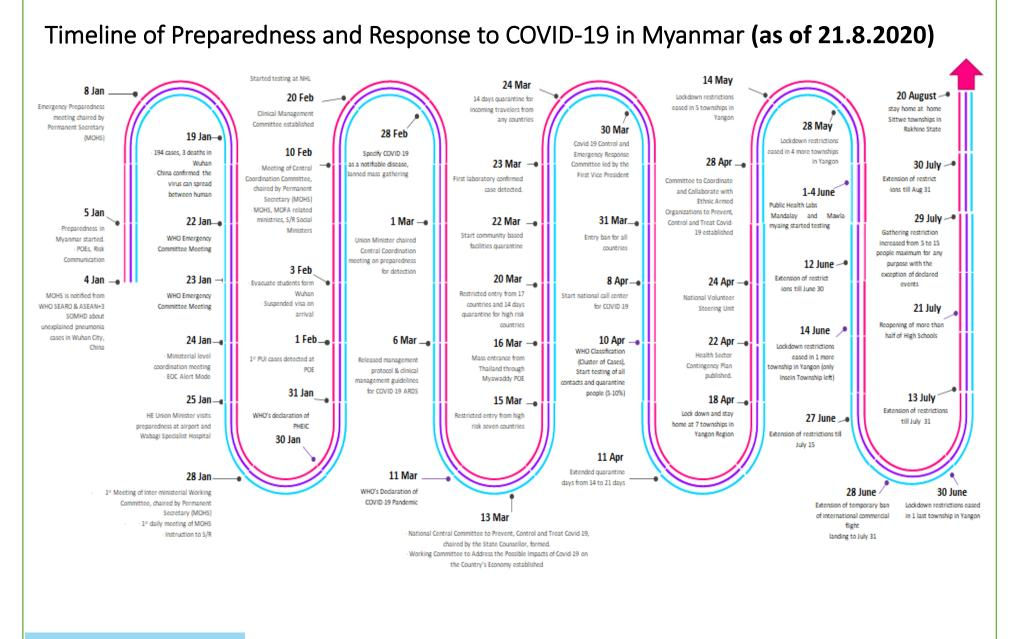


• Confirmed cases were detected as a peak in the 4th week after first confirmed cases due to the religious event cluster.

• Confirmed cases were decreased but still raised than the first 3 weeks due to the religious event cluster and workplace cluster.

• There were an increased in numbers of cases in the 7th week after the first two cases due to the household cluster linked with a religious cluster.

• Confirmed cases were detected by a nearly two-fold rise in the 9th and 10th weeks after the first two cases because of returnees coming back by relief flights.



Data source - CEU, DMS, NHL, PHL (MDY and MLM), DMR, DSGH, State and Region Health Departments

Hotline Number- 0673 420 268